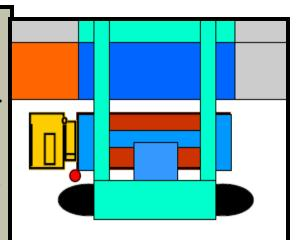
Longshore Safety Tip

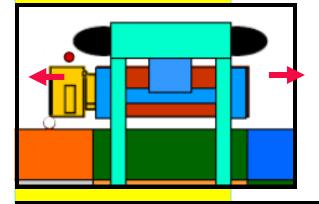
April 2011

Signaling Safety: Rubber Tire Gantry Operations

Safe Position:

- Position yourself in a safe location where the RTG operator can see you while signaling.
- Never stand where the load will pass over your head. Rule 653
- Never stand where a container can fall on you.
- Do not turn your back on the load or a tractor.
- **Keep in constant radio communication with** the RTG operator if guarding the back side.





Accurate line up

- Persons performing signal duties control the fore and aft position of the chassis.
- Align the chassis as the spreader comes down so the RTG operator does not have to gantry the crane.

Load Released

- Ensure all locks are unlocked.
- Ensure container separates from the chassis in all four corners. Keep radio at the ready to yell "Come Back" or "Stop" immediately.
- Use stop signal if needed. Rule 1633 Fig 16.5



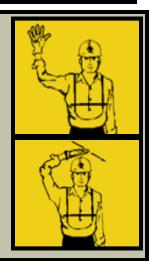




Signaling Safety - Give Clear Signals:

On lift:

- Signal "Up easy" first. When container has been floated free of the chassis/bombcart, then give "All Clear" to the crane operator.
- Ensure that you are in a safe location, then signal driver to pull forward with opposite hand.
- Use signals Rule 1633 Figures 16.3 and 16.2



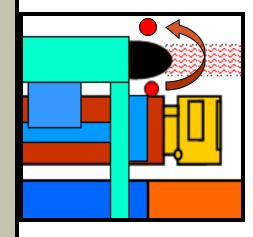
On landing:

- Signal "All Clear" when container has been landed securely on the chassis pins.
- Ensure that you are in a safe location, then signal driver to pull out after spreader is free of container.



When RTG is moving to a new stack:

- Communicate your intentions to the crane operator.
- Get in a safe location, then communicate to the crane operator that it is OK to move.
- DO NOT STAND OR WALK IN THE RTG WHEEL WAYS WHEN RTG IS MOVING.
- Do not turn your back on the RTG.



Signal persons "Own the Safety" at the RTG! Wear your safety vest, safety shoes and hard hat! Rule 612 Make it safe for yourself and the drivers!